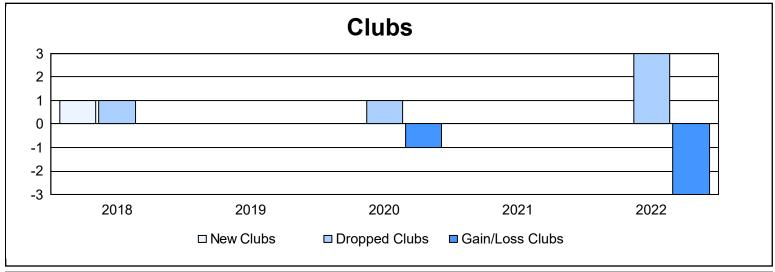
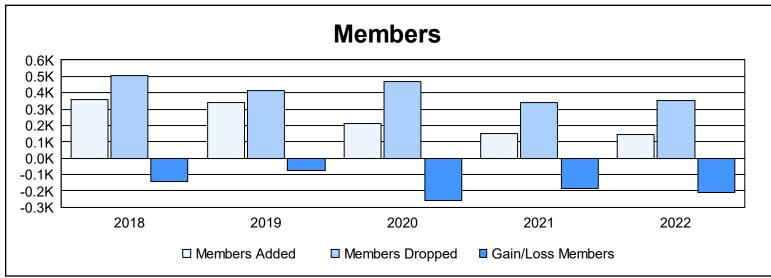
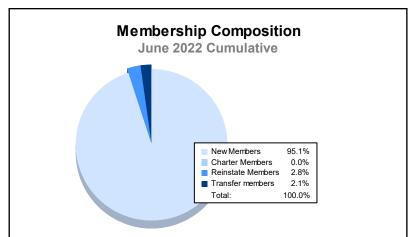
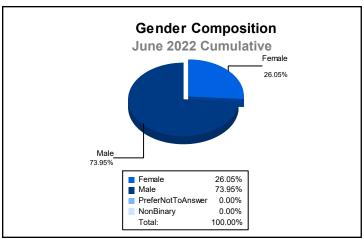
District 334 B As of June 2022 Cumulative

Year	New Clubs	Dropped Clubs	Gain/ Loss Clubs	New Members	Charter Members	Reinstate Members	Transfer Members	Total Member Added	Total Members Dropped	Gain/ Loss Members
2017-2018	1	1	0	316	23	9	12	360	502	-142
2018-2019	0	0	0	327	0	2	9	338	413	-75
2019-2020	0	1	-1	202	0	5	3	210	466	-256
2020-2021	0	0	0	144	1	4	2	151	338	-187
2021-2022	0	3	-3	135	0	4	3	142	350	-208
Average	0	1	-1	225	5	5	6	240	414	-174









MBR0065 Page 2 of 2 3/8/2023 9:26:22AM